

DS-2TD2866-25/V1 **Thermal & Optical Network Bullet Camera**















Hikvision DS-2TD2866-25/V1 Thermal Bi-spectrum Network Bullet Camera equipped with built-in GPU which support intelligent behavior analysis algorithm, can realize high precision VCA detection and real-time alarm. It is applied to perimeter defense and fire-prevention purposes in critical infrastructures such as: community, villa, construction site, factory, 4S stores, and so on. The pre-alarm system helps you discover unexpected events immediately and protects you from property loss.

Smart Function (Thermal Imaging)

- Leading image processing technology: Adaptive AGC, DDE, 3D DNR, NETD less than 40 mk (@25°C,F#=1.0)
- Powerful behavior analysis function, based on deep learning algorithm: Line crossing, Intrusion, Region Entrance & Exit
- Reliable temperature exception alarm function
- Advanced fire detection algorithm
- Bi-spectrum image fusion, picture in picture preview

Thermal Imaging Module Function

- 640 × 512 resolution sensor, high sensitivity sensor, support contrast adjustment
- Shutter adjustment in various modes
- 3D DNR, 15 palettes of color adjustable, image detail enhancement
- Mirror image, digital zoom ×2, ×4, ×8, and local output





Specifications

Thermal Module						
Image Sensor	Vanadium Oxide Uncooled Focal Plane Arrays					
Max. Resolution	640×512					
Pixel Interval	17 μm					
Response Waveband	8 μm to 14 μm					
NETD	less than 40 mk (@25°C,F#=1.0)					
Lens (Focal Length)	25 mm					
MRAD	0.68 mrad					
Field of View	24.55°×19.75° (H×V)					
Min. Focusing Distance	13 m					
Aperture	F 1.0					
Optical Module						
Max. Image Resolution	1920×1080					
Image Sensor	1/2.8" Progressive Scan CMOS					
Min. Illumination	Color: 0.001 Lux @(F1.2, AGC ON), B/W: 0.0001 Lux @(F1.2, AGC ON)					
Shutter Speed	1s to 1/100,000s					
Lens (Focal Length)	7 mm					
Field of View	43°×25°(H×V)					
WDR	120 dB					
Day & Night	IR cut filter with auto switch					
Image Function						
Bi-spectrum Image Fusion	Fusion view of thermal view and overlaid details of the optical channel					
Picture in Picture	Combins details of thermal and optical image PIP, overlay thermal image on optical					
Picture in Picture	image					
Smart Function						
VCA (Video Content Analysis)	4 VCA rule types (Line Crossing, Intrusion, Region Entrance, and Region Exiting), up to 8 VCA rules.					
Temperature Measurement	3 temperature measurement rule types, 21 rules (10 points, 10 regions, and 1 line).					
Temperature Range	-20°C to +150°C (-4°F to +302°F)					
Temperature Accuracy	±8°C (±14.4°F)					
Fire detection	Dynamic fire point detection, up to 10 fire points detectable.					
Infrared						
IR Distance	Up to 100 m					
IR Intensity and Angle	Automatically adjusted					
Network						
Main Stream	Visible Light: 50 Hz: 25 fps (1920×1080), 25 fps (1280×960), 25 fps (1280×720) Visible Light: 60 Hz: 30 fps (1920×1080), 30 fps (1280×960), 30 fps (1280×720) Thermal: 50 fps (640×512)					



Sub Stream	Visible Light: 50Hz: 25fps (704 × 576), 25fps (352 × 288), 25fps (176 × 144) Visible Light: 60Hz: 30fps (704 × 480), 30fps (352 × 240), 30fps (176 × 120) Thermal: 50fps (640 × 512)					
Video Compression	H.265/H.264/MJPEG, H.265+/H.264+ encoding with Baseline/Main/High Profile					
Audio Compression	G .711u/G.711a/G.722.1/MP2L2/G.726/PCM					
Protocols	IPv4/IPv6, HTTP, HTTPS, 802.1x, Qos, FTP, SMTP, UPnP, SNMP, DNS, DDNS,NTP, RTSP, RTCP, RTP, TCP, UDP, IGMP, ICMP, DHCP, PPPoE					
Simultaneous Live View	Up to 20					
User/Host level	Up to 32 users, 3 levels: Administrator, Operator, User					
Security Measures	User authentication (ID and PW), MAC address binding, HTTPS encryption, IEEE 802.1x access control, IP address filtering					
Integration						
Alarm Input	2-ch inputs (0-5V DC)					
Alarm Output	2-ch relay outputs, alarm response actions configurable					
Alarm Action	SD recording/Relay output/Smart capture/FTP upload/Email linkage					
Audio Input	1 3.5mm Mic in/Line in interface. Line input: 2-2.4V[p-p], output impedance:1KΩ±10%					
Audio Output	Linear Level; Impedance: 600Ω					
Reset	1 Reset Button					
Ethernet	1 RJ45 10M/100M Self-adaptive Ethernet interface					
SD Memory Card	Built-in Micro SD card slot, support Micro SD/SDHC/SDXC card (up to 128G), support manual/alarm recording					
Analog Video Output	1.0V [p-p]/75Ω, PAL/NTSC/BNC					
Application Programming	Open-ended API, support ISAPI, HIKVISION SDK and third-party management platform					
Client	iVMS-4200					
Web Browser	IE9+, chrome31-chrome44, Firefox 30-Firefox51, Safari 5.02+(mac)					
General						
Menu language	English					
Power	24 VAC± 25%, 12 VDC± 20%, two-core terminal block PoE (802.3at, class 4)					
Power Consumption	24 VAC± 25%: 1 A, 12 VDC ± 20%: 2 A, max. 16W (24W with De-icing Heater On), PoE (802.3at, class 4): 42.5 V to 57 V, 0.4 A to 0.5 A					
Working Temperature/Humidity	-40 °C to 60 °C (-40 °F to 140 °F), 90% or less					
Protection Level	IP66 Standard TVS 6000V Lightning protection, surge protection, voltage transient protection					
Dimensions	535 mm × 171 mm × 400 mm (21.06 " × 6.73" × 15.75 ")					
Weight	Approx. 6 Kg (13.23 lb)					



Detection Range Table

* The table is only for reference, the performance may vary from camera to camera.

Smart functions Range

Different targets trigger the VCA events within different range limits.

VCA Range (Vehicles: 1.4×4.0m)	VCA Range (Humans: 1.8×0.5m)	Temperature Measurement (Object:2×2 m)	Temperature measurement (Object:1×1 m)	Fire Detection (Object:2×2 m)	Fire Detection (Object:1×1 m)
750 m	250 m	585 m	295 m	1470 m	735 m

Wide Range Coverage

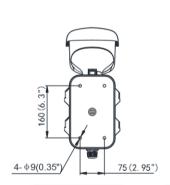
There is range limit for detecting, recognizing, and identifying human/vehicle targets.

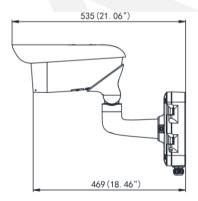
Detection Range (Vehicles: 1.4×4.0m)	Detection Range (Humans: 1.8×0.5m)	Recognition Range (Vehicles: 1.4×4.0m)	Recognition Range (Humans: 1.8×0.5m)	Identification Range (Vehicles: 1.4×4.0m)	Identification Range (Humans: 1.8×0.5m)	
2255 m	735 m	564 m	184 m	282 m	92 m	

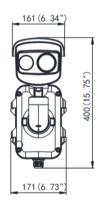
Available Model

DS-2TD2866-25/V1

Dimensions









Distributed by

HIKVISION

Headquarters

No.555 Qianmo Road, Binjiang District, Hangzhou 310051, China T +86-571-8807-5998 overseasbusiness@hikvision.com

Hikvision USA T+1-909-895-0400 sales.usa@hikvision.com

Hikvision Australia T+61-2-8599-4233 salesau@hikvision.com

Hikvision India T +91-22-28469900 sales@pramahikvision.com

Hikvision Canada T+1-866-200-6690 sales.canada@hikvision.com

Hikvision Thailand T+662-275-9949 sales.thailand@hikvision.com Hikvision Europe T +31-23-5542770 sales.eu@hikvision.com

Hikvision Italy T +39-0438-6902 info.it@hikvision.com

Hikvision Brazil T +55 11 3318-0050 Latam.support@hikvision.com

Hikvision Turkey T +90 (216)521 7070- 7074 sales.tr@hikvision.com

Hikvision Malaysia T+601-7652-2413 sales.my@hikvision.com Hikvision UK & Ireland T +01628-902140 sales.uk@hikvision.com

Hikvision South Africa Tel: +27 [10] 0351172 sale.africa@hikvision.com

Hikvision France T +33[0]1-85-330-450 info.fr@hikvision.com

Hikvision Kazakhstan T +7-727-9730667 nikia.panfilov@hikvision.ru

Hikvision Vietnam T +84-974270888 sales.vt@hikvision.com Hikvision UAE T +971-4-4432090 salesme@hikvision.com

Hikvision Singapore T +65-6684-4718 sg@hikvision.com

Hikvision Spain T +34-91-737-16-55 info.es@hikvision.com

Hikvision Tashkent T +99-87-1238-9438 uzb@hikvision.ru

Hikvision Hong Kong T +852-2151-1761 info.hk@hikvision.com Hikvision Russia T +7-495-669-67-99 saleru@hikvision.com

Hikvision Korea T +82-[0]31-731-8817 sales.korea@hikvision.com

Hikvision Poland T +48-22-460-01-50 info.pl@hikvision.com

Hikvision Indonesia T+62-21-2933759 Sales.Indonesia@hikvision.com

Hikvision Colombia sales.colombia@hikvision.com